APEM

Control Boxes

Emergency
Stop Switches

Enabling
Switches

Safety Products

Explosion Proof

Terminal Blocks

Relays & Sockets

Circuit
Protectors

Power Supplies

ø8 A8 Series Illuminated Pushbuttons & Pilot Lights

Package Quantity: 1

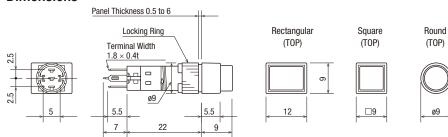
i ackage quality.					
Shape	Operation	Contact	Part No.	② Lens Color Code	LED Lamp
			IP40		Part No., Rated Current (External Resistor Recommended Value)
Round AL8M	Momentary	SPDT	AL8M-M112		
	Maintained	SPDT	AL8M-A112		
	Pilot Light	_	AL8M-P1②		
Square AL8Q	Momentary	SPDT	AL8Q-M11②	Specify a color code in place of ② in the Part No.	A: LAD-SA G: LAD-SG R: LAD-SR W/Y: LAD-SY
	Maintained	SPDT	AL8Q-A11@	A: amber G: green	Rated Current: 20 mA
	Pilot Light	_	AL8Q-P1②	R: red W: white Y: yellow	5V DC: 150Ω, 1/2W 6V DC: 200Ω, 1/2W 12V DC: 510Ω, 1W 24V DC: 1.1 kΩ, 1W
Rectangular AL8H		SPDT	AL8H-M11②		
	Maintained	SPDT	AL8H-A11②		
	Pilot Light	_	AL8H-P1②		

 LED lamps do not have a current-limiting resistor. Connect a current-limiting resistor in series, otherwise LED lamps will be damaged.

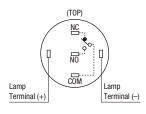


- $\bullet \ \text{AP8M series pilot lights (round bezel only) with built-in current-limiting resistor are also available. } \\$
- Pilot lights are not CCC certified.

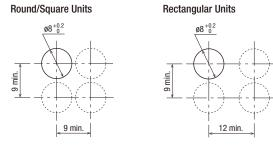
Dimensions



Terminal Arrangement



Mounting Hole Layout



Note: Determine mounting centers to ensure easy operation.

All dimensions in mm.

■ Download catalogs and CAD from http://asia.idec.com/downloads

LED Illumination

Controllers

Operator Interfaces

Sensors

AUTO-ID

A010 IL

Flush Silhouette

ø16

ø22

ø30

Pilot Lights

HW1Z

AP22

A Series

LD6A